



MX-X/MX-Q Technical Data Order Picker with Turret Head or Telescopic Fork



first in intralogistics

MX-X order picker with turret head

	1 1	Manufacturer			STILL	STILL
rks	1.1	Manufacturer Type designation of manufacturer			MX-X telescopic mast	MX-X triplex mast with free lift
ma					Electric	Electric
jing	1.3	Drive Operation			Stand-on/rider seated	Stand-on/rider seated
guisl	1.5	Rated capacity/load	Q	kg	500 - 1500	500 - 1500
Distinguishing marks	1.6	Load centre	c	mm	600	600
ĕ	1.9	Wheel base	V	mm	1586 - 2184	1586 - 2184
	2.1	Tare weight	У		variable*	variable*
ght	2.2	Axle load laden drive end/load end		kg kg	variable*	variable*
Weights	2.3	Axle load unladen drive end/load end		kg	variable*	variable*
\vdash	3.1	Tyres		- Kg	Polyurethane	Polyurethane
.s	3.2	Tyre diameter/width drive end		mm	Ø 400/140	Ø 406/170
Tyres / chassis	3.3	Tyre diameter/width load end		mm	Ø 370/160	Ø 370/160
0	3.5	No. of wheels (x = driven) drive end/load end		1111111	1x/2	1x/2
vres	3.6	Track width load end	hio	mm	variable*	variable*
Ē.	3.7	Track width drive end		mm	0	0
	4.2	Closed mast height	h ₁	mm	2400 - 7400	2900 - 5900
	4.3	Free lift	h ₂	mm	2400 - 7400	1650 - 4650
	4.4	Lift	h ₃	mm	2200 - 11800	5050 - 12850
	4.5	Extended mast height	h ₄	mm	4755 - 14355	7605 - 15405
	4.7	Height of overhead guard (cabin)	h ₆	mm	2555	2555
	4.8	Height of seat/stand	h ₇	mm	430	430
	4.11	Auxiliary fork lift	h ₉	mm	1675 - 2375	1675 - 2375
	4.14	Stand height, raised	h ₁₂	mm	2645 - 12245	5495 - 13295
	4.14.1		h ₂₈	mm	4245 - 13845	7095 - 14895
	4.15	Height lowered	h ₁₃	mm	80	80
	4.19	Overall length (incl. fork)	l ₁	mm	variable*	variable*
S	4.21	Overall width chassis/load wheel axle		mm	1160/1160 - 1800	1160/1160 - 1800
Dimensions	4.22	Fork dimensions	s/e/l	mm	variable*	variable*
nen	4.24	Width of fork carriage	bз	mm	variable*	variable*
ä	4.25	Outer fork width	b5	mm	variable*	variable*
l	4.27	Width over guide rollers	b ₆	mm	1170 - 1919	1170 - 1919
İ	4.29	Shift, sideways	b ₇	mm	variable*	variable*
	4.31	Floor clearance laden, beneath mast	m ₁	mm	40	40
	4.32	Floor clearance laden, centre wheel base	m ₂	mm	87	87
	4.34	Width of working aisle	Ast	mm	variable*	variable*
	4.35	Turning radius	Wa	mm	variable*	variable*
	4.38	Distance to pivot point fork	ls	mm	variable*	variable*
	4.39	Length of shift carriage	Α	mm	variable*	variable*
	4.40	Width shift frame	В	mm	variable*	variable*
	4.41	Width shift carriage	F	mm	variable*	variable*
	4.42	Width of transition aisle min.	Au	mm	variable*	variable*
,co	5.1	Driving speed laden/unladen		km/h	variable*	variable*
Performance data	5.2	Lift speed laden/unladen		m/s	variable*	variable*
ance	5.3	Lowering speed laden/unladen		m/s	variable*	variable*
l iii	5.4	Shift speed laden/unladen		m/s	variable*	variable*
- Serfc	5.9	Acceleration time (10 m) laden/unladen		S	variable*	variable*
ـــــــــــــــــــــــــــــــــــــــ	5.10	Operation brake			regenerative	regenerative
	6.1	Drive motor, capacity S2 = 60 min		kW	7	7
gine	6.2	Lift motor, capacity at S3 = 15%		kW	20 - 24	20 - 24
e e	6.3	Battery according to IEC 254-2; A, B, C, no			IEC 254-2; A	IEC 254-2; A
Electric engine	6.4	Battery type, voltage, rated capacity K ₅		V/Ah	PzS, 48 V**, 480 - 1240 Ah/	PzS, 48 V**, 480 - 1240 Ah/
Ee		7 77 7		* / 八川	PzS, 80 V, 420 - 930 Ah	PzS, 80 V, 420 - 930 Ah
	6.5	Weight of battery ±5% (depending on manufacturer)		kg	1238 - 2310	1238 - 2310
SC.	8.1	Type of truck control			micro processor	micro processor
≥	8.4	Sound level, driver's ear		dB(A)	68	68

^{*} Scalable values depend on the individual customer requirements. ** 48-V performance class not available for all configurations.

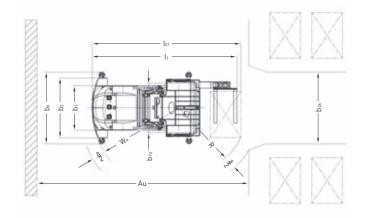
Telescopic mast (All heights indicated in mm)

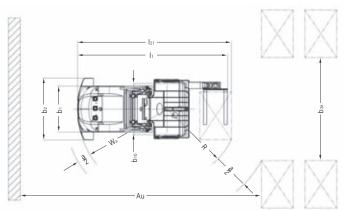
Closed height	Overall lift above floor h ₂₅ (h ₃ + h ₉ + h ₁₃)	Overall lift h ₂₄ (h ₃ + h ₉)	Main lift h₃	Height lowered	Auxiliary lift	Stand height h ₁₂ (h ₃ + h ₇)	Reach height h ₂₈ (h ₇ + 1600)	Max. height h ₄ (h ₃ + h ₅)
7400	13535	13475	11800	60	1675	12245	13845	14355
6900	12535	12475	10800	60	1675	11245	12845	13355
6400	11735	11675	10000	60	1675	10445	12045	12555
5900	10735	10675	9000	60	1675	9445	11045	11555
5400	9935	9875	8200	60	1675	8645	10245	10755
4900	8935	8875	7200	60	1675	7645	9245	9755
4400	7935	7875	6200	60	1675	6645	8245	8755
3900	6935	6875	5200	60	1675	5645	7245	7755
3400	5935	5875	4200	60	1675	4645	6245	6755
2900	4935	4875	3200	60	1675	3645	5245	5755
2400	3935	3875	2200	60	1675	2645	4245	4755

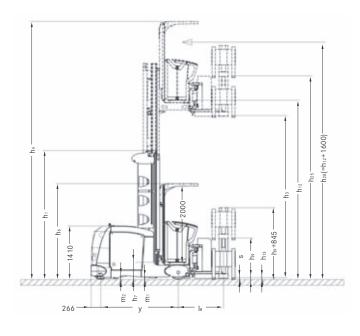
(Telescopic mast optimised for 1000 kg to h_1 = 4900 mm and optimised for 1150 kg to h_1 = 5900 mm.)

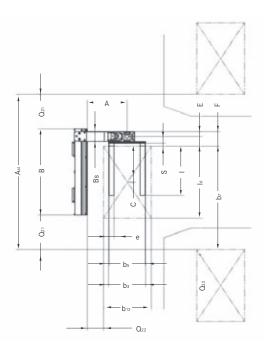
Triplex mast with free lift (All heights indicated in mm)

Closed height	Overall lift above floor h ₂₅ (h ₃ + h ₉ + h ₁₃)	Overall lift h ₂₄ (h ₃ + h ₉)	Main lift	Free lift h ₂ (h ₁ - 1250)	Height lowered	Auxiliary lift	Stand height h ₁₂ (h ₃ + h ₇)	Reach height h ₂₈ (h ₇ + 1600)	Max. height h ₄ (h ₃ + h ₅)
5900	14585	14525	12850	4650	60	1675	13295	14895	15405
5400	13285	13225	11550	4150	60	1675	11995	13595	14105
4900	11785	11725	10050	3650	60	1675	10495	12095	12605
4400	10485	10425	8750	3150	60	1675	9195	10795	11305
3900	9185	9125	7450	2650	60	1675	7895	9495	10005
3400	8085	8025	6350	2150	60	1675	6795	8395	8905
2900	6785	6725	5050	1650	60	1675	5495	7095	7605









MX-Q order picker with telescopic fork

	1.1	Manufacturer			STILL	STILL
Distinguishing marks	1.2	Type designation of manufacturer			MX-Q Telescopic mast	MX-Q Triplex mast with free lift
l Ĕ	1.3	Drive			Electric	Electric
l iĝ	1.4	Operation			Stand-on/rider seated	Stand-on/rider seated
guis	1.5	Rated capacity/load	Q	kg	500 - 1250	500 - 1250
stin	1.6	Load centre	С	mm	600	600
	1.9	Wheel base	V	mm	1586 - 2184	1586 - 2184
s,	2.1	Tare weight		kg	variable*	variable*
Weights	2.2	Axle load laden drive end/load end		kg	variable*	variable*
🕺	2.3	Axle load unladen drive end/load end		kg	variable*	variable*
.s	3.1	Tyres			Polyurethane	Polyurethane
lass	3.2	Tyre diameter/width drive end		mm	Ø 400/140	ø 406/170
Tyres / chassis	3.3	Tyre diameter/width load end		mm	Ø 370/160	ø 370/160
res	3.5	No. of wheels (x = driven) drive end/load end			1x/2	1x/2
-	3.6	Track width load end	b10	mm	variable*	variable*
	4.2	Closed mast height	h1	mm	2400 - 7400	2900 - 5900
	4.3	Free lift	h ₂	mm	-	1650 - 4650
	4.4	Lift	h ₃	mm	2200 - 11800	5050 - 12850
	4.5	Extended mast height	h ₄	mm	4755 - 14355	7605 - 15405
	4.7	Height of overhead guard (cabin)	h ₆	mm	2555	2555
	4.8	Height of seat/stand	h ₇	mm	430	430
	4.11	Auxiliary fork lift	h ₉	mm	800 - 1500	800 - 1500
1	4.14	Stand height, raised	h ₁₂	mm	2645 - 12245	5495 - 13295
	4.14.1	Reach height (h ₁₂ + 1600 mm)	h ₂₈	mm	4245 - 13845	7095 - 14895
Su	4.15	Height lowered	h ₁₃	mm	380	380
Dimensions	4.19	Overall length (incl. fork)	l ₁	mm	variable*	variable*
l iii	4.21	Overall width chassis/load wheel axle		mm	1160/1160 - 1800	1160/1160 - 1800
"	4.22	Fork dimensions	s/e/l	mm	variable*	variable*
	4.25	Outer fork width	b5	mm	variable*	variable*
1	4.27	Width over guide rollers	b ₆	mm	1170 - 1919	1170 - 1919
	4.29	Shift, sideways	b ₇	mm	variable*	variable*
	4.31	Floor clearance laden, beneath mast	m ₁	mm	40	40
	4.32	Floor clearance laden, centre wheel base	m ₂	mm	87	87
	4.34	Width of working aisle	Ast	mm	variable*	variable*
	4.35	Turning radius	Wa	mm	variable*	variable*
	4.38	Distance to fork pivoting point	18	mm	variable*	variable*
\vdash	5.1	Width of transition aisle min. Driving speed laden/unladen		mm	variable*	variable*
ata	5.2	Driving speed laden/unladen Lift speed laden/unladen		km/h m/s	variable* variable*	variable* variable*
Ge	5.3	Lowering speed laden/unladen		m/s	variable*	variable*
nan	5.4	Shift speed laden/unladen		m/s	variable*	variable*
Performance data	5.9	Acceleration time (10 m) laden/unladen		111/ S	variable*	variable*
P _B	5.10	Operation brake		٥	regenerative	regenerative
	6.1	Drive motor, capacity S2 = 60 min		kW	7	7
<u>e</u>	6.2	Lift motor, capacity at S3 = 15%		kW	20 - 24	20 - 24
engi	6.3	Battery according to IEC 254-2; A, B, C, no			IEC 254-2; A	IEC 254-2; A
tric					PzS, 48 V**, 480 - 1240 Ah/	PzS, 48 V**, 480 - 1240 Ah/
Electric engine	6.4	Battery type, voltage, rated capacity K₅		V/Ah	PzS, 80 V, 420 - 930 Ah	PzS, 80 V, 420 - 930 Ah
_	6.5	Weight of battery ±5% (depending on manufacturer)		kg	1238 - 2310	1238 - 2310
زي	8.1	Type of truck control		3	micro processor	micro processor
Misc.	8.4	Sound level, driver's ear		dB(A)	68	68
$\overline{}$						

^{*} Scalable values depend on the individual customer requirements. ** 48-V performance class not available for all configurations.

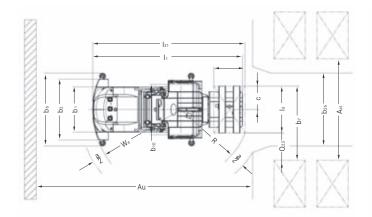
Telescopic mast (All heights indicated in mm)

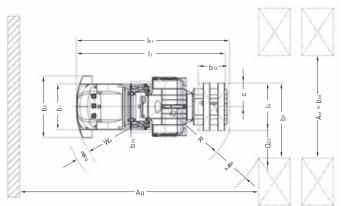
Closed height	Overall lift above floor h ₂₅ (h ₃ + h ₉ + h ₁₃)	Overall lift h ₂₄ (h ₃ + h ₉)	Main lift h₃	Height lowered	Auxiliary lift h ₉	Stand height h ₁₂ (h ₃ + h ₇)	Reach height h ₂₈ (h ₇ + 1600)	Max. height h ₄ (h ₃ + h ₅)
7400	12980	12600	11800	380	800	12245	13845	14355
6900	11980	11600	10800	380	800	11245	12845	13355
6400	11180	10800	10000	380	800	10445	12045	12555
5900	10180	9800	9000	380	800	9445	11045	11555
5400	9380	9000	8200	380	800	8645	10245	10755
4900	8380	8000	7200	380	800	7645	9245	9755
4400	7380	7000	6200	380	800	6645	8245	8755
3900	6380	6000	5200	380	800	5645	7245	7755
3400	5380	5000	4200	380	800	4645	6245	6755
2900	4380	4000	3200	380	800	3645	5245	5755
2400	3380	3000	2200	380	800	2645	4245	4755

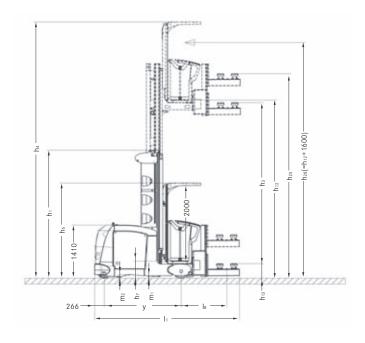
(Telescopic mast optimised for 1000 kg to h_1 = 4900 mm and optimised for 1150 kg to h_1 = 5900 mm.)

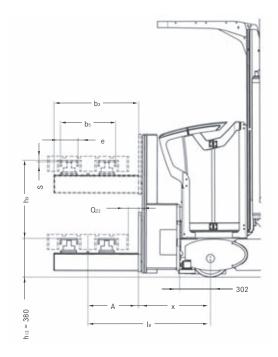
Triplex mast with free lift (All heights indicated in mm)

Closed height	Overall lift above floor h ₂₅ (h ₃ + h ₉ + h ₁₃)	Overall lift h ₂₄ (h ₃ + h ₉)	Main lift h₃	Free lift h ₂ (h ₁ - 1250)	Height lowered	Auxiliary lift h ₉	Stand height h ₁₂ (h ₃ + h ₇)	Reach height h ₂₈ (h ₇ + 1600)	Max. height h ₄ (h ₃ + h ₅)
5900	14030	13650	12850	4650	380	800	13295	14895	15405
5400	12730	12350	11550	4150	380	800	11995	13595	14105
4900	11230	10850	10050	3650	380	800	10495	12095	12605
4400	9930	9550	8750	3150	380	800	9195	10795	11305
3900	8630	8250	7450	2650	380	800	7895	9495	10005
3400	7530	7150	6350	2150	380	800	6795	8395	8905
2900	6230	5850	5050	1650	380	800	5495	7095	7605



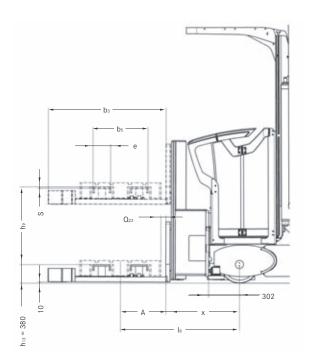






Standard telescopic fork version

- Narrow aisles.
- Minimum space requirements for the transition aisle.



Low telescopic for versions

- The lowest rack level can be as low as 100 mm above floor for optimum utilisation of space in the lower rack levels.
- Narrow working aisles, minimum space requirements in the transition aisle.

				a ₂₁ = 90 mm	a = 200 mm	Load capacity					
Model	I ₆ x b ₁₂ Pallet	А	a22	Х	l ₈	h ₉	bз	b ₇	Ast min.	A _u min./nom.	Q max.
MX-Q	1200 x 800	500	100	710	1210	variable*	1055	1290	1380	variable*	1250
	1200 x 1000	600	100	710	1310	variable*	1055	1290	1380	variable*	1250
	1200 x 1200	700	100	710	1410	variable*	1305	1290	1380	variable*	1000
	1240 x 835	500	82	710	1210	variable*	1055	1330	1420	variable*	1250
	1300 x 1300	700	50	710	1410	variable*	1355	1390	1480	variable*	1000

			Flat te	lescopic fork h	13 = 180 mm				a ₂₁ = 90 mm	a = 200 mm	Load capacity
Model	I ₆ x b ₁₂ Pallet	А	a22	Х	l ₈	h ₉	bз	b ₇	Ast min.	A _u min./nom.	Q max.
MX-Q	1200 x 800	450	50	725	1175	variable*	1165	1290	1380	variable*	1250
	1200 x 1000	550	50	725	1275	variable*	1365	1290	1380	variable*	1000
	1200 x 1200	650	50	725	1375	variable*	1565	1290	1380	variable*	800
	1240 x 835	450	30	725	1175	variable*	1165	1330	1420	variable*	1250
	1300 x 1300	700	50	725	1425	variable*	1665	1390	1480	variable*	800

^{*} Scalable values depend on the individual customer requirements.

Made for any warehouse

The modularity of the MX-X with a turret head or of the MX-Q with a telescopic fork adapts these trucks perfectly to any warehouse. The scalable dimensions and performance will always match any application and guarantee you best possible price-performance ratio. Together with AC technology Optispeed stands for high dynamics and higher turnaround speeds consuming less energy at lower operation costs. Together with the energy recuperation when braking or lowering the main lift this allows longer operation times per battery charging cycle.

OPTISPEED

The high performance and the optimum technical conditions of the MX-X are only made full use of when driving, lifting and controlling all the auxiliary movements by OPTISPEED. The precise height measuring system, also accounting for the auxiliary lift allows to optimise driving profiles and load change cycles by adjusting the acceleration and deceleration values. In combination with the dynamic and intelligent load weight diagram, OPTISPEED supports the diver in the warehouse.

In addition the performance can be increased by the optional load sensing and load weight sensing features for even higher turnaround, comfort and safety.

OPTISPEED 4.0 allows semi-automatic approach to storage bays. The position of the bay being indicated by the warehouse management system, for example, and the truck will navigate to the right position in the aisle. This leads to higher safety and increased productivity.

OPTISAFE

OPTISAFE allows easily assigning truck actions, safety functions and speeding settings to defined zones inside the aisles. Up to 255 aisles can be covered by adding OPTISAFE functions at any time. Each individual aisle is recognised when the vehicle enters the aisle and the functions can be assigned accordingly. The absolute, redundant distance measuring by RFID transponders in the floor or by barcodes on the rack posts forms the basis for a safe system. OPTISAFE stands for higher safety and flexibility inside the aisle.

Ergonomics

The STILL driver's compartment has been designed in accordance with the latest findings in ergonomics and offers an optimum workspace for all the different applications. The large cabin is mounted on low-vibration supports to suppress the oscillations from the load. It has a very low access and soft upholstering at kneeheight the driver can lean against when order picking. The vertical and horizontal adjustment of the driver's seat and the tilt-adjustment of the seat cushion allow great comfort, also if the drivers change frequently. The tilting barrier reduces the distance between the truck and the rack facilitating access to the rack for order picking. A multifunction accessory bar on the railing allows mounting the modular accessory and storage compartments, permitting the individual components to be placed anywhere on the bar.

Cabins

- Combi: for order picking and/or stacker operation
- Stacker: with raised seat position for pure stacker operation
- Comfort: for more freedom of movement.
- Cold store cabin: fully insulated for cold stores up to -30 °C.

Control panel

The right control panel for every application:

- Multi-functional control panel: centrally mounted on the railing. Adjustable in height, distance from the driver and tilt. This allows best operability and function making the large display easy to read.
- The control elements are integrated into the armrests of the driver's seat. In addition the height of the armrests can be adjusted individually to allow standing and seated operation. Also they can be folded up with power support to facilitate access to the side. The display is easy to read and is mounted on the railing.

Safety

- High safety by contactless two-hand control for all drive and lift movements
- Smaller aisle widths by larger safety distances due to the turret head with integrated side shift.
- Electric battery lock monitor.
- All the trucks meet the requirements of the machine guide line 98/37/EG and are marked with the CE label.
- STILL is certified in accordance with ISO 9001 by the Germanic Lloyd.

Dependability

- Tested and proven common parts from the STILL range.
- Torsion free steel construction of the chassis and the mast for low oscillations when moving heavy loads.
- Sophisticated heat balance in the drive compartment with active, temperature controlled cooling for a long service life of the components.
- Long service life of the battery by battery management for optimum power consumption and avoidance of peak currents.
- Maintenance free 48 V and 80 V AC drives with low wear, combined with power free MOSFET technology. Little wiring by proven CAN bus system for additional dependability.

Service and maintenance

- 1000-hour service interval.
- Quick diagnostics via notebook and easy access to all components that need maintenance combined with high availability of all needed parts guarantying short service times and outstanding availability.
- On line diagnosis and service support are available with the Online-X module.

Additional equipment

- Rail or wire guidance inside the aisle.
- Telescopic mast or triplex mast with free lift.
- Turret head/telescopic fork with auxiliary lift.
- Mechanically increased residual capacity.
- Overshift function for the turret head.
- Various fork carriages and fork versions.
- Hydraulic fork positioner with three basic versions.
- Toothed gear guard for the turret head (recommended when handling bagged goods).
- Different battery capacities of 48 V and 80 V.
- Battery roller frame to change the battery over the side.
- Side battery compartment covers.
- Driver's cabin: Combi, stacker, comfort and cold store up to -30 °C.
- Control panel integrated into the arm rests.
- Wind screen on load end, glass pane integrated into the railing.
- Glazed swivel doors as wind screens on the sides.
- Tilting barrier with active lock.
- Passenger operation for one more person.
- Heated or air-suspended comfort cabin.
- Camera system with 180 ° field of vision to drive end.
- Macrolon overhead guard cover.
- Load wheel brake for increased capacity
- Anti-static and cold store version.
- Mounting system for options and additional attachments.
- Writing pad and storage compartment with bottle holder.

Additional electric equipment

- Enhanced performance for driving and lifting.
- Automatic stop systems: RFID, magnets, floor sheets and reflectors.
- Switch-off of driving, lifting and fork movements.
- LED work place lighting.
- Mirror module with integrated LED spot lights and silent two level fan
- OPTISPEED 3.x with load sensing, load weight sensing or load weight measuring.
- OPTISAFE for higher functionality and higher safety inside the aisle.
- Contactless collision guard on overhead guard.
- Intercom system for cold store cabin.
- Automatic fork cycle.
- Lift height pre-selection.
- Standardised interface for STILL MMS data terminal with scanner and printer.
- Integrated personnel safety system.
- Online-X module for remote diagnostics and service support.
- Mobile personal safety system.
- Access permission by PIN code or FleetManager.
- Semi-automatic bay approach with OPTISPEED 4.0.
- Automating interface for fully automatic operation.





STILL Materials Handling Ltd

Aston Way

Leyland Preston

PR26 7UX

Tel.: +44 (0)845 603 6827

STILL Materials Handling Ltd

Jacks Way

Hill Barton

Business Park

Clyst St. Mary

Exeter

EX5 1FG

Tel.: +44 (0)345 603 6827

info@still.co.uk

For further information please visit:

www.still.co.uk



STILL is certified in the following areas: Quality management, occupational safety, environmental protection and energy management.

